Report

On

Environmental Audit

At

G B Murarka Arts and Commerce College, Shegaon

(Year 2022-23)



Prepared by

Nutan Urja Solutions

A 703, Balaji Witefield, Near Sunni's World,

Sus Road, Sus, Pune 411 021

Phone: 83568 18381. Email: nutanurja.solutions@gmail.com

Table of Contents

Acknowledgement
Executive Summary
Abbreviations
1. Introduction
1.1 Important Definitions:
1.2 Objectives
1.3 Audit Methodology:
1.4 General Details of College
2. Study of Consumption of Various Resources
2.1 Variation of Monthly Electrical Energy Consumption
2.2 Key Inference drawn
3. Study of Environmental Pollution10
3.1 Air Pollution10
3.2 Study of Solid Waste Generation
3.3 Study of Liquid Waste Generation11
3.4 Study of e-Waste Management:
4. Study of Rain Water Harvesting
5. Recommendations

Acknowledgement

We at Nutan Urja Solutions, Pune wish to express our sincere gratitude to the management of G B Murarka Arts and Commerce College, Shegaon for assigning the work of Environmental Audit of college campus.

We appreciate the co-operation and support extended to our team members during the entire tenure of field study.

We are also thankful to various Head of Departments & other Staff members for helping us during the field measurements.

We are also thankful to all other staff members who helped us during the Measurements at the field and for giving us the necessary inputs to carry out this vital exercise.

Executive Summary

After the Field measurements & analysis, we present herewith important observations made and various measures to reduce the dependency on Natural resources & reduce the pollution.

G B Murarka Arts and Commerce College, Shegaon consumes various resources for day to day operations, namely: Air, Water, Electrical Energy & LPG.

1. Various Pollution due to College Activities:

- ➤ Air pollution: Mainly CO₂ on account of Electricity & LPG Consumption
- Solid Waste: Bio degradable Kitchen Waste, Garden Waste
- Liquid Waste: Human liquid waste

2. Present Level of CO₂ Emissions:

		Energy	
		consumed,	CO2 Emission
Sr no	Parameter	(Units)	(MT)
1	Maximum	592	0.47
2	Minimum	242	0.19
3	Average	411	0.33
4	Total	4,926	3.94

3. The various projects already implemented for Environmental Conservation:

- Usage of Natural Day light in corridors
- > Implementation of Bio Composting pit for disposal of Bio degradable waste
- Implementation of Rain Water Harvesting

4. Recommendations:

- 1. Installation of Bio Gas Generator Plant instead of Bio composting Plant.
- 2. Installation of Sewage treatment Plant to make campus a Zero Discharge campus

5. Notes & Assumptions:

- 1. 1 kWh of Electrical Energy releases 0.8 Kg of CO₂ into atmosphere
- 2. 1 kWp Solar PV plant generates 5 kWh/day Electrical Energy for 300 days in an year.

Abbreviations

AC	:	Air conditioner	
PES	:	Progressive Education Society	
CFL	:	Compact Fluorescent Lamp	
FTL	:	Fluorescent Tube Light	
LED	:	Light Emitting Diode	
kWh	:	kilo-Watt Hour	
Qty	:	Quantity	
W	:	Watt	
kW	:	Kilo Watt	
PF	:	Power Factor	
M D	:	Maximum Demand	
PC	:	Personal Computer	
MSEDCL	:	Maharashtra State Electricity Distribution Company Ltd	

1. Introduction

1.1 Important Definitions:

1.1.1 Environment: Definition as per environment Protection Act: 1986

Environment includes water, air and land and the inter-relationship which exists among and between Water, Air, Land and Human beings, other living creatures, plants microorganism and property

1.1.2. Environmental Audit: Definition:

An audit which aims at verification and validation to ensure that various environmental laws are compiled with and adequate care has been taken towards environmental protection and preservation

According to UNEP, 1990, "Environmental audit can be defined as a management tool comprising systematic, documented and periodic evaluation of how well environmental organization management and equipment are performing with an aim of helping to regularize the environment

1.1.3. Environmental Pollutant: means any solid, liquid and gaseous substance present in the concentration as may be, or tend to be, injurious to Environment.

1927	The Indian Forest Act
1972	The Wildlife Protection Act
1974	The Water (Prevention and Control of Pollution) Act
1977	The Water (Prevention & Control of Pollution) Cess Act
1980	The Forest (Conservation) Act
1981	The Air (Prevention and Control of Pollution) Act
1986	The Environment Protection Act
1991	The Public Liability Insurance Act
2002	The Biological Diversity Act
2010	The National Green Tribunal Act

1.1.4. Relevant Environmental Laws in India: Table No-1:

1.1.5. Some Important Environmental Rules in India: Table No-2:

1989	Hazardous Waste (Management and Handling) Rules
1989	Manufacture, Storage and Import of Hazardous Chemical Rules
2000	Municipal Solid Waste (Management and Handling) Rules
1998	The Biomedical Waste (Management and Handling) Rules
1999	The Environment (Siting for Industrial Projects) Rules
2000	Noise Pollution (Regulation and Control) Rules
2000	Ozone Depleting Substances (Regulation and Control) Rules

2011	E-waste (Management and Handling) Rules
2011	National Green Tribunal (Practices and Procedure) Rules
2011	Plastic Waste (Management and Handling) Rules

1.1.6 National Environmental Plans & Policy Documents: Table No-3:

1.	National Forest Policy, 1988
2.	National Water Policy, 2002
3.	National Environment Policy or NEP (2006)
4.	National Conservation Strategy and Policy Statement on Environment and Development, 1992
5.	Policy Statement for Abatement of Pollution (1992)
6.	National Action Plan on Climate Change
7.	Vision Statement on Environment and Human Health
8.	Technology Vision 2030 (The Energy Research Institute)
9.	Addressing Energy Security and Climate Change (MoEF and Bureau of Energy Efficiency
10	The Road to Copenhagen; India's Position on Climate Change Issues (MoEF)

1.2 Objectives

- 1. To study present usage of Natural resources the College is consuming
- 2. To Study the present pollution sources
- 3. To study various measures to make the campus Self sustainable in respect of Natural resources
- 4. To suggest the various measures to reduce the pollution: Air, Water, Noise

1.3 Audit Methodology:

- 1. Study of College as System
- 2. Study of Electrical Energy Consumption
- 3. Study of CO2 emissions
- 4. Suggestions on usage of Renewable Energy

1.4 General Details of College

No	Head	Particulars
1	Name of Institution	G B Murarka Arts and Commerce College, Shegaon.
2	Address	Anand Sagar, Rokadiya Nagar, Shegaon, Maharashtra 444203
3	Affiliation	Sant Gadge Baba Amravati University, Amravati.

6

2. Study of Consumption of Various Resources

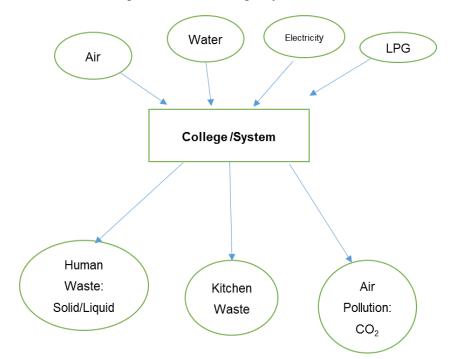
The Institute consumes following basic/derived Resources:

- 1. Air
- 2. Water
- 3. Electrical Energy
- 4. Liquefied Petroleum Gas

Also, college emits following pollutants to environment

- 1. Human Waste: Solid/ Liquid
- 2. Kitchen waste
- 3. Air pollution

We try to draw a schematic diagram for the College System & Environment as under.



Now we compute the Generation of CO2 on account of consumption of Electrical Energy & LPG as under.

The calculation of electrical energy consumption by college can be given as,

No	Month	Energy (kWh)	
1	Jun-23	478	
2	May-23	493	
3	Apr-23	490	
4	Mar-23	344	
5	Feb-23	320	
6	Jan-23	294	
7	Dec-22	326	
8	Nov-22	242	
9	Oct-22	510	
10	Sep-22	592	
11	Aug-22	412	
12	12 Jul-22 425		
	Total	4,926	
	Maximum	592	
	Minimum	242	
	Average	411	

Table 2.1: Electrical Energy Consumption

2.1 Variation of Monthly Electrical Energy Consumption

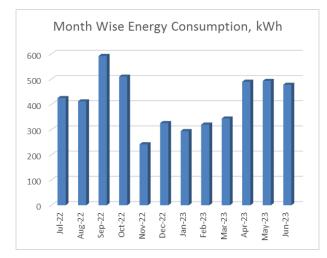


Figure 2.1 : Monthly Electrical Energy Consumption

8

Environmental Audit Report: G B Murarka Arts and Commerce College, Shegaon

2.2 Key Inference drawn

From the above analysis, we present following important parameters:

No	Parameter	Energy consumed, (Units)
1	Total	4,926
2	Maximum	592
3	Minimum	242
4	Average	411

Table 2.2: Variation in Important Parameters

3. Study of Environmental Pollution

In this Chapter, we present the various types of Pollution as under:

3.1 Air Pollution

The College is using two forms of Energies, namely: Thermal in the form of LPG and Electrical Energy used for day to day operations of the College. The major pollutant on account of above Energy forms is the Carbon Di Oxide.

- 1 unit (kWh) of Electrical Energy emits 0.8 Kg of CO₂ in the atmosphere
- 1 Kg of LPG emits 3 Kg of CO₂ in the atmosphere

In the following Table, we present the CO₂ emissions.

		Energy Consumed,	CO2
No	Month	kWh	Emissions, MT
1	Jun-23	478	0.38
2	May-23	493	0.39
3	Apr-23	490	0.39
4	Mar-23	344	0.28
5	Feb-23	320	0.26
6	Jan-23	294	0.24
7	Dec-22	326	0.26
8	Nov-22	242	0.19
9	Oct-22	510	0.41
10	Sep-22	592	0.47
11	Aug-22	412	0.33
12	Jul-22	425	0.34
	Total	4,926	3.94
	Maximum	592	0.47
	Minimum	242	0.19
<u> </u>	Average	411	0.33

In the following Chart we present the CO2 emissions due to usage of Electrical Energy.

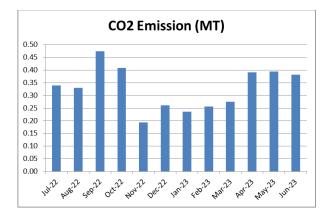


Figure 2.1: CO2 emission due to usage of electrical energy.

3.2 Study of Solid Waste Generation

The College has already installed a Bio composting Plant, wherein, the biodegradable waste is composted & is used as fertilizer for the garden.

3.3 Study of Liquid Waste Generation

At present the Liquid Waste generated due to day to day operations is drained off to the municipal Corporation through a pipe.

3.4 Study of e-Waste Management:

The internal communication is through emails and there is hardly any generation of e-Waste in the premises.

4. Study of Rain Water Harvesting

The College has already installed Rain Water Harvesting project, wherein the rain water falling on the terrace is collected and through pipes it is fed to underground Water Storage tank. This stored water is then reused for domestic purpose.



Photograph of Rain Water Harvesting:

5. Recommendations

In order to reduce the dependency on Natural resources and also in order to reduce the various pollutions arising due to the day to day operations of the College we herewith recommend following recommendations.

- Installation of Bio Gas Generator Plant instead of Bio composting Plant.
- Installation of Sewage treatment Plant to make campus a Zero Discharge campus